

#### **START & DRIVE**

Servicing and repair contracts geared to your transport activity to keep your budget under control and guarantee your working tool's maximum operational availability.



#### **RENAULT TRUCKS 24/7** A network of experts communicates in 16 languages

to provide assistance and breakdown recovery operations and guarantee quality of service 24 hours a day, 7 days a week.



#### 2 YEARS FITTED PARTS WARRANTY

With a two years fitted parts warranty offer, Renault Trucks give you the best protection and the most value for money.



#### **RENAULT TRUCKS FINANCE** AND INSURANCE

Customised financing and insurance solutions for the purchase or rental of your vehicles.



#### GENUINE

Renault Trucks genuine spare parts ensure your vehicles deliver optimal, long term levels of performance.











renault-trucks.co.uk

## **RENAULT TRUCKS 100% ELECTRIC RANGE**



## **RENAULT MASTER Z.E.**

A versatile LCV to enter the low emission zones.



## BATTERY

- Technology: lithium-ion - Capacity: 33 kWh

#### DRIVELINE

- 1 electric motor
- Max power: 57 kW / 76 hp
- Max torque: 225 Nm
- Max speed: 100 km/h
- Eco Mode
- Single gear reduction transmission

#### CHARGE

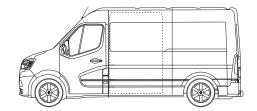
- Full charge (7.4kW) = 6 hours

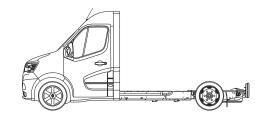
#### RANGE

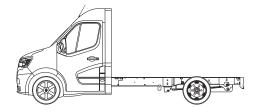
- Up to 120 km real autonomy

#### SPECIFICATIONS

- 8 versions
- 3 lengths / 2 heights
- Gross vehicle weight 3.1 and 3.5 tonne







## **RENAULT TRUCKS D Z.E.**

A quiet truck for urban deliveries.



## BATTERY

- Technology: lithium-ion - Capacity: 200 to 300 kWh

### DRIVELINE

- 1 electric motor
- Max power: 185 kW / 250 hp
- Continuous power: 130 kW / 175 hp
- Max torque: 425 Nm
- 2-gears transmission

#### CHARGE

- On board charging (20kW) 200 kWh = 8 hours 300 kWh = 12 hours

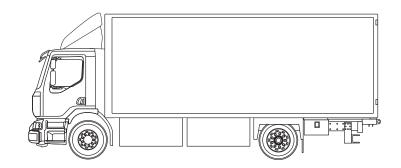
#### RANGE

- Up to 300 km

### SPECIFICATIONS

- Wheelbase: 4,400 mm and 5,300 mm

- Gross vehicle weight: 16 tonne





# **RENAULT TRUCKS D WIDE Z.E.**

An efficient truck for urban operation.



#### BATTERY

- Technology: lithium-ion - Capacity: 200 kWh

#### DRIVELINE

- 2 electric motors
- Max power: 370 kW / 500 hp
- Continuous power: 260 kW / 350 hp
- Max torque: 850 Nm
- 2-gears transmission

#### CHARGE

- On board charging (22 kW) = 8 hours
- Compatible with fast charging

#### RANGE

- Up to 120 km

### SPECIFICATIONS

- Wheelbase: 3,900 mm
- Gross vehicle weight: 26 tonne

